

2016 NETL CO₂ Capture Technology Project Review Meeting Sheraton Station Square, Pittsburgh, PA August 8 – August 12, 2016

Advanced CO₂ Compression with Supersonic Technology


Silvano Saretto

dresser-rand.com

Unrestricted

Table of Contents





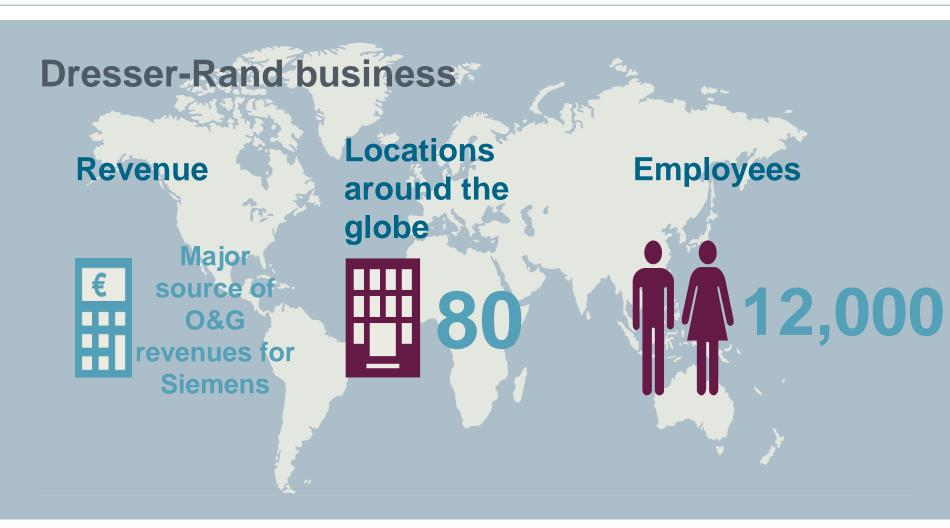
 Company Background 	3
 Supersonic Compression 	6
 Project Status 	12
 Contacts 	24

Unrestricted

Page 2 2016-08-08



The Dresser-Rand Business at a Glance



Unrestricted

Page 3 2016-08-08



The strengths of the Siemens and Dresser-Rand brands are complementary

Siemens, Power and Gas Division, offers a broad spectrum of products and solutions for the environmentally compatible and resource-saving generation of electricity from fossil fuels and for the reliable transport of oil and natural gas

The Dresser-Rand business is a leading supplier of high-speed rotating equipment solutions with the largest installed base in the industry

No other competitor can offer our **global and financial strengths**, **combined with close client relationships and rotating equipment technology expertise** in oil and gas and environmental solutions



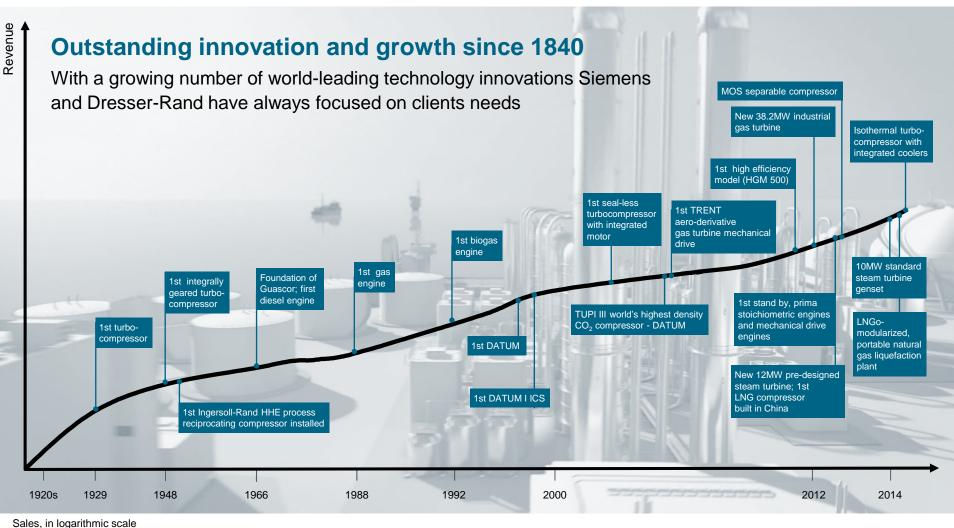
A Siemens Business

Unrestricted

Page 4 2016-08-08

History of Innovation and Technology Leadership





es, in logarithmic scale Unrestricted

Page 5 2016-08-08



The U.S. Department of Energy partnered with the Dresser-Rand business by co-funding the adaption of flight-based supersonic compression to carbon capture and sequestration (CCS) applications requiring "100:1" total CO_2 compression ratios.

The DOE identified two key objectives:

- Reduce cost
- Improve efficiency

Supersonic compressors offer the potential of lower capital costs, smaller footprints, competitive efficiencies, and waste heat energy recovery.

Unrestricted

Page 6 2016-08-08



History and Testing Milestones

- **2008** Dresser-Rand and Ramgen Power Systems entered into an exclusive arrangement to further develop supersonic compression technology
- **2011** Construction of the world's first supersonic CO₂ compression test facility
- **2013** First compressor test phase concluded with successful demonstration of CO₂ shockwave compression
- 2014 Second CO₂ compressor test phase concluded; achieved 9:1 pressure ratio

Dresser-Rand acquired assets of Ramgen Power Systems and established Seattle Technology Center in Bellevue, WA, USA

2015 Third CO₂ compressor test phase (DATUM S) concluded; achieved 11.5:1 pressure ratio at maximum continuous operating speed (MCOS)

HP unit is sized at ~ 220 MWe , 90% capture 1.5 MTPA of CO2

Unrestricted

Page 7 2016-08-08



DATUM-S Compressor Program – DOE Partnership

- Selection notification announced Aug 13, 2015: DE-FOA-0001190
- New award signed (DE-FE-0026727) March 16, 2016
- Program kick-off meeting held April 8, 2016
- Scope includes:
 - Additional HP unit testing
 - Design / build / test the high flow coefficient LP stage to complete the 100:1 total pressure ratio demonstration
 - LP unit demonstration planned for late 2017 and into early 2018

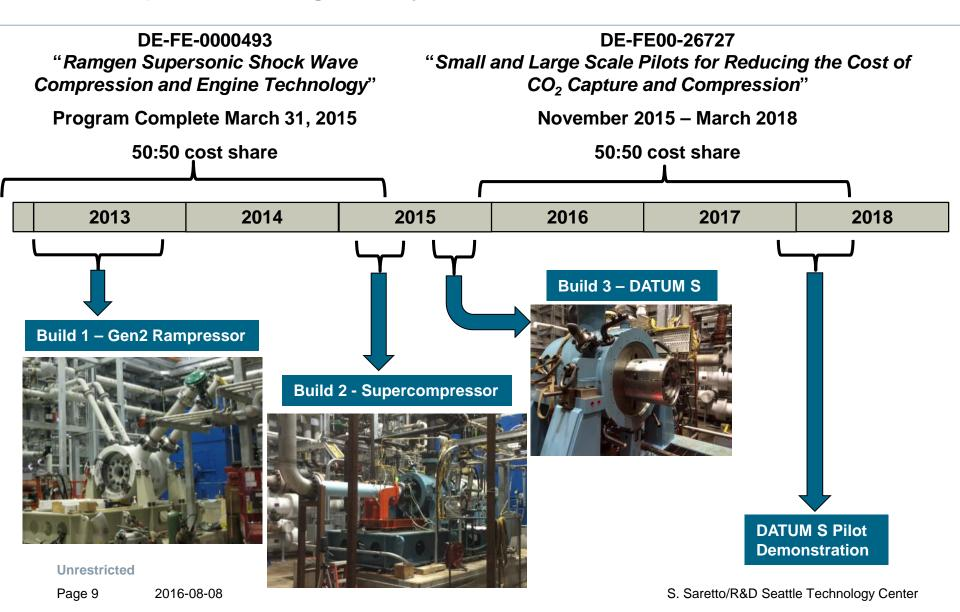
DOE partnership and support is critical to the success of this program.

Unrestricted

Page 8 2016-08-08

Development Testing History








DATUM-S Compressor Benefits

When compared to traditional subsonic compression solutions

- Smaller footprint, less equipment, less piping, fewer coolers
- Higher compression ratios
- Reduced need for gas intercooling
- Discharge temperatures exceeding 550°F (290°C)
- Waste heat recovery enables unmatched overall system efficiency



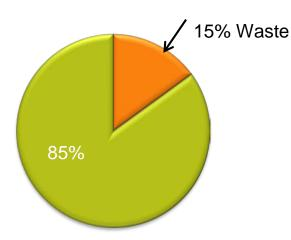
Improved availability, integration of waste heat and smaller footprint all underscore the merits of employing the DATUM-S compressor for the lowest total cost of ownership.

Unrestricted

Page 10 2016-08-08



Waste Heat Integration



Heat integrated back into the system 5% Waste

In a traditional system that is 85% efficient, 15% of the total energy input is lost and manifests itself mostly as low-grade heat.

In a DATUM-S compression system that is 80% efficient, 20% of the total energy input manifests itself as midgrade heat.

If 75% of the mid-grade heat can be put to work, waste energy stream is reduced to 5%.

Unrestricted

Page 11 2016-08-08

- The Dresser-Rand business performed an initial Techno-Economic Analysis (TEA) to evaluate the benefit of integrating the DATUM-S compressor for a CCS application
- NETL Baseline Case B12B from Cost and Performance Baseline for Fossil Energy Plants, Volume 1a, Revision 3 was used as a benchmark and baseline
- A thermodynamic tool was created to model the CO₂ compressors, heat exchangers, and changes to the plant steam cycle
- Compressor selection and staging were configured to provide the TEG dryer inlet pressure at 439 psia

Unrestricted

Page 12 2016-08-08



Multiple Opportunities for Waste Heat Integration

- Regenerate sorbent / amine Transfer heat from the compressed CO₂ and reduce steam diversion from the power cycle
- Sorbent drying Utilize waste heat to dry sorbent after steam regeneration
- Amine reboiler Utilize waste heat in the amine reboiler
- Boiler feed water heater Utilize waste heat to heat boiler feed water and reduce steam diversion from power cycle
- A hybrid approach that provides heat to both the amine reboiler and boiler feed water heater was selected
 - CO₂ is routed to amine reboiler and waste heat is recuperated to around 300 °F (149 °C)
 - Remaining heat energy is used in the feed water heater

Selected approach increases both plant net output power and efficiency, and reduces plant capital cost.

Unrestricted

Page 13 2016-08-08



Initial Techno-Economic Analysis Conclusions

- The TEA demonstrates a reduction in plant capital cost and decrease of COE can be obtained through DATUM-S CO₂ compression and heat integration
- Compressor heat integration also allows for a significant reduction in cooling water needed for compressor inter- and after-cooling compared to the water-cooled integrally-geared compressor in Case B12B
 - Allows subsequent reductions in the power, size, and cost of the make-up water system, circulating water pump, cooling tower, and cooling tower fans
- Further benefits are expected through system co-optimization and refinement

Unrestricted

Page 14 2016-08-08

High-Pressure CO₂ Test Facility





In parallel with the Gen1 design efforts, a new 10 MW, 2,200 PSI test facility was designed and built on the Olean, NY campus.

Unrestricted

Page 15 2016-08-08

10MW HP CO₂ Compressor on Test Stand





- 10MW electric drive
- Closed loop CO₂
- P1 = 210 psia
- P2 = 2,100 psia

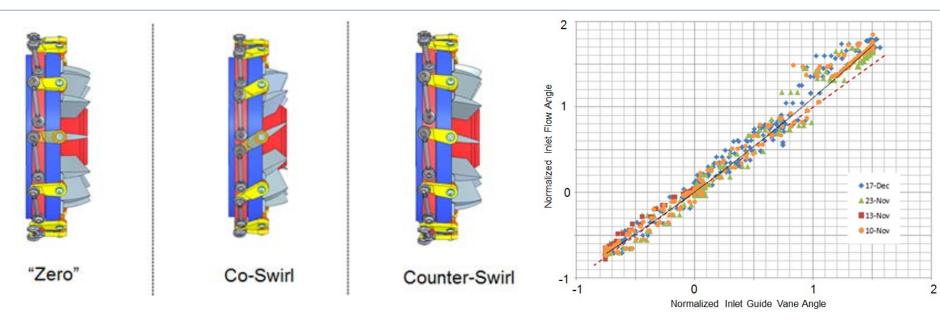
HP unit is sized at ~ 220 MWe , 90% capture 1.5 MTPA of CO2.

Unrestricted

Page 16 2016-08-08



DATUM-S HP Compressor Testing



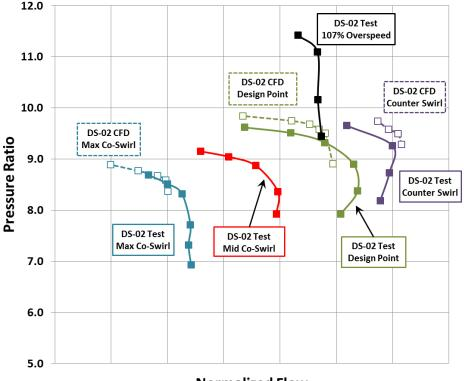
- In September 2015, Dresser-Rand began performance testing of the second iteration of the DATUM-S compressor design
- Moveable inlet guide vanes (MIGV) were incorporated to change the angle of the gas flow into the inducer providing better aerodynamic turndown for changes in CO₂ volume flow

Unrestricted

Page 17 2016-08-08



DATUM-S HP Performance Results: Pressure Ratio



Normalized Flow

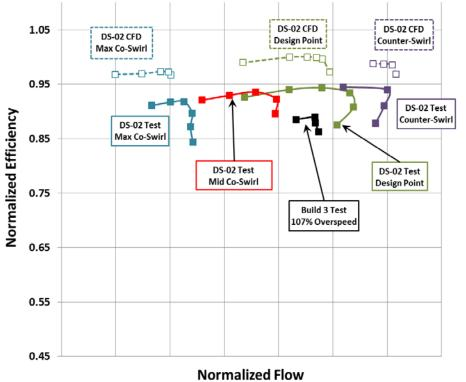
- Testing demonstrated that the DATUM-S compressor can achieve a peak pressure ratio of 11.5:1
- Use of MIGVs significantly increases the compressor turndown capability
- Good agreement between CFD (dashed lines) pre-test prediction and experimental data (solid lines) is observed

Unrestricted

Page 18 2016-08-08



DATUM-S HP Performance Results: Efficiency



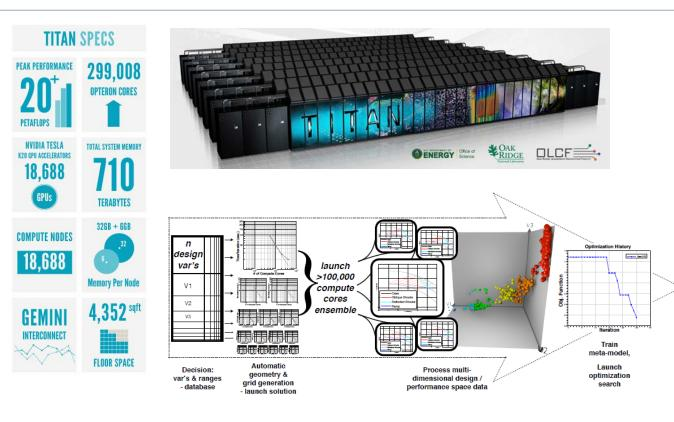
- Compressor testing demonstrated improved efficiencies compared to prior compressor designs
 - Small efficiency penalty is observed when the MIGVs are actuated
- Improved agreement between CFD pretest prediction (dashed lines) and experimental data (solid lines) compared to earlier designs
- Lessons learned form HP testing are being incorporated in the design of the LP unit

Unrestricted

Page 19 2016-08-08

DATUM-S Optimization on OLCF's Titan Supercomputer



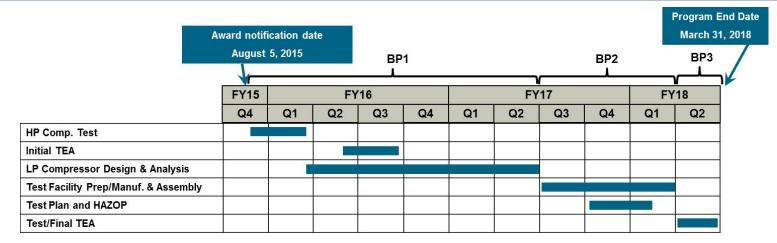


- Intelligently driven optimization is used to maximize compressor performance
- Database generation requires 17,000 simulations, 34 hrs on 128,000 cores
- Each optimization cycle requires evaluation of 600 simulations, 2 hrs on 76,800 cores
- Access to the DOE OLCF Titan supercomputer has been invaluable to optimize DATUM-S aerodynamic designs
- DATUM-S development greatly accelerated by the ORNL Supercomputers

Unrestricted



Program Status



- Completed HP compressor testing and successfully demonstrated operation of a single stage 10:1 unit with discharge temperatures of 550 °F
- Completed initial techno-economic analysis for integration of waste heat showing benefit for Carbon Capture and Sequestration applications
- Completed LP DATUM-S compressor conceptual design and analysis; preliminary compressor design and aerodynamic optimization efforts ongoing

Advanced CO₂ Compression with Supersonic Technology Program is on target to complete design, manufacturing, and testing of the LP compressor unit by March 31, 2018 within budget.

Unrestricted



Summary

- Dresser-Rand business continues to develop and commercialize supersonic compression technology to reduce cost and improve efficiency of compression for CCS applications.
- An initial techno-economic analysis was performed which showed reduced plant capital cost and COE compared to the baseline case B12B from *Cost* and Performance Baseline for Fossil Energy Plants, Volume 1a, Revision 3.
 Further benefits are expected through system co-optimization and refinement.
- Development testing of the DATUM-S HP compressor demonstrated that the unit can achieve a pressure ratio of 11.5:1 at MCOS.
- Conceptual design of the LP compressor complete; program is on schedule to meet target dates for start of testing and program completion.

Unrestricted

Page 22 2016-08-08



Acknowledgements

The Dresser-Rand business gratefully acknowledges DOE/NETL support for the continued development of supersonic compression technology under contracts DE-FE-0000493 and DE-FE00-26727. We would also like to acknowledge Mr. Robin Ames and Ms. Lynn Brickett for the support provided during the execution of this project, and Mr. Travis Shultz for providing information required for the techno-economic analysis.

The Dresser-Rand business also acknowledges the continued support by DOE Oak Ridge Leadership Computing Facility for providing, as part of the ALCC program, the Titan supercomputer time used for the aerodynamic optimization of the DATUM-S HP and LP compressors.

Unrestricted

Page 23 2016-08-08

Contact





Mark J Kuzdzal

Director, Business Development Strategic Business Development and Commercialization Unit 500 Paul Clark Drive, Olean, New York, 14760, USA Tel: +1 (716) 375-3573 Mobile: +1 (716) 378-5483 <u>mkuzdzal@dresser-rand.com</u>

Kirk Lupkes Engineering Manager R&D Seattle Technology Center 11808 Northup Way Suite W-190 Bellevue, WA 98005 Phone: +1 (425) 828-4919 ext 288 Fax: +1 (425) 828-7756 Mobile: +1 (425) 229-0169 E-mail: klupkes@dresser-rand.com

dresser-rand.com

Unrestricted